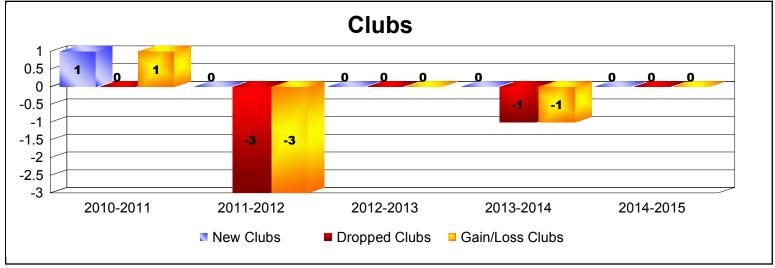
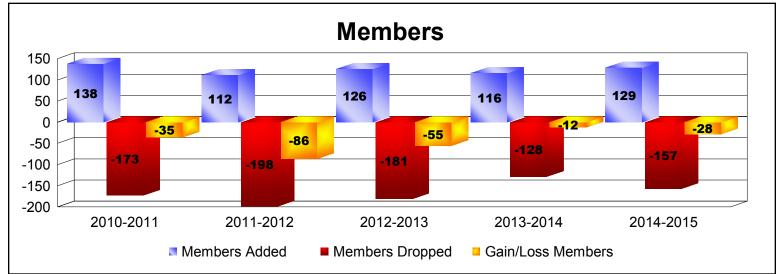
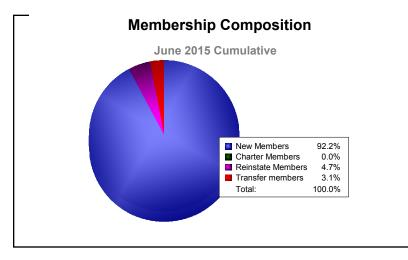
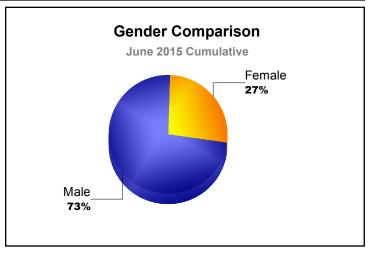
District 5 SE As of June 2015 Cumulative

Year	New Clubs	Dropped Clubs	Gain/ Loss Clubs	New Members	Charter Members	Reinstate Members	Transfer Members	Total Member Added	Total Members Dropped	Gain/ Loss Members
2010-2011	1	0	1	107	20	7	4	138	-173	-35
2011-2012	0	-3	-3	104	0	4	4	112	-198	-86
2012-2013	0	0	0	107	0	1	18	126	-181	-55
2013-2014	0	-1	-1	102	0	6	8	116	-128	-12
2014-2015	0	0	0	119	0	6	4	129	-157	-28
Average	0	-1	-1	108	4	5	8	124	-167	-43









MBR0065 Page 1 of 1 7/23/2015 9:07:27AM